


Commercial Signage

- Provides a professional, uniform and attractive outdoor advertising medium.
- Promotes and highlights commercial events and activities within the precincts.
- Provides the opportunity to increase visitation to events in both precincts.
- Creates a sense of arrival and place for event participants.

POLE BANNERS

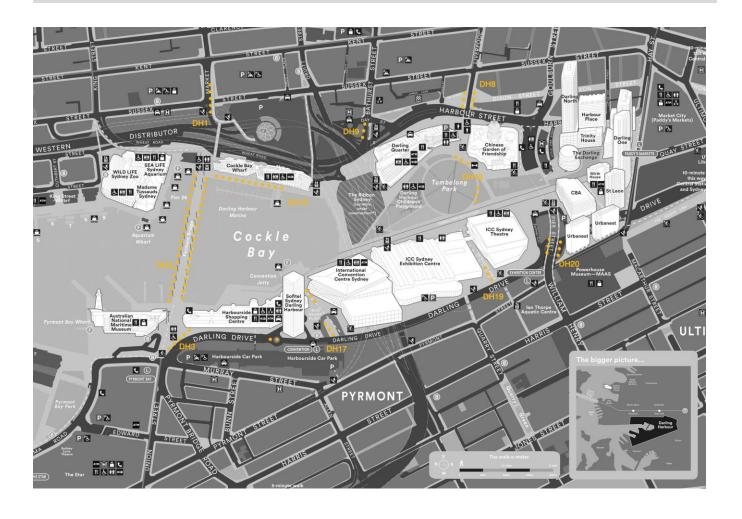
SPECIFICATIONS AND DESIGN STYLE GUIDE Size 4500mm (high) x 1500mm (wide) Manufacture Double-stitched hems on all sides. Minimum five rows of stitching to secure clips. 12mm flag cord sewn into hoist and terminated with a sister clip at each end. Three snap clips must be spaced equally along the hoist. Substrate Durable polyester or canvas. Banners must be individually bagged and labelled. Packaging for delivery Instructions for complex sequencing installations must be included. • Delivery must be made ten working days prior to installation. At time of booking the hirer should confirm if pole banners are to be returned or disposal for recycling once dismantled and will be charged a respective fee (refer to rates)





Locations in Darling Harbour

CODE	POLES LOCATION	NUMBER OF POLES
DH01	Market Street footbridge	5
DH02	Pyrmont Bridge	100
DH03	Guardian Square	7
DH08	Liverpool Street footbridge	16
DH09	Bathurst Street	7
DH12	Cockle Bay	36
DH17	Iron Wharf Place	18
DH18	Tumbalong Stage	10
DH19	Moriarty Walk	7
DH20	Darling Drive / Pier Street	6
		Total of 212

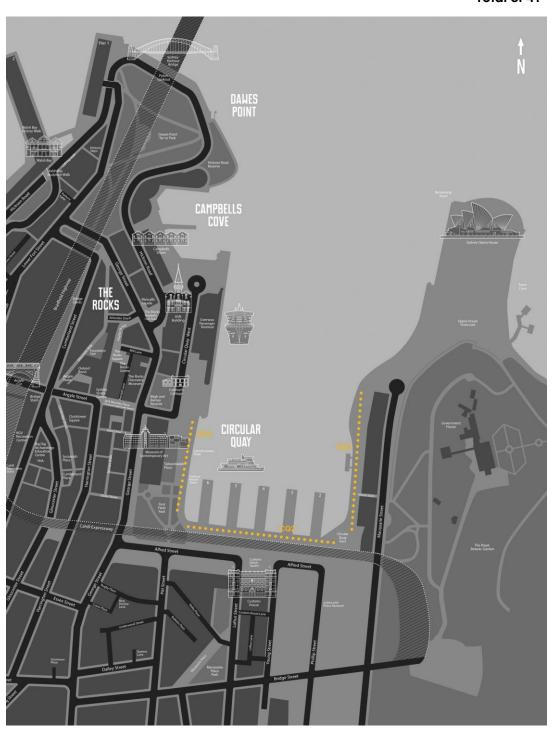




Locations in The Rocks

CODE	POLES LOCATION	NUMBER OF POLES
CQ1	Circular Quay east	16
CQ2	Circular Quay south	12
CQ3	Circular Quay west	13

Total of 41







Thank you for taking the time to find out more about the many exciting commercial signage opportunities available in The Rocks and Darling Harbour.

Inquiries

Commercial Signage – Place Management NSW PO Box N408 Grosvenor Place NSW 1220

Phone: (02) 9240 8579

Email: sponsorship@property.nsw.gov.au